

Quick start guide

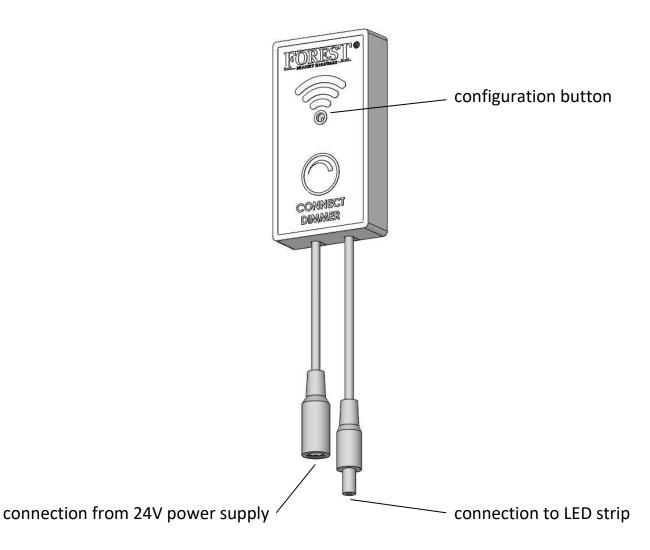
EN

FOREST DS-XL® LED WIFI DIMMER 591754X000





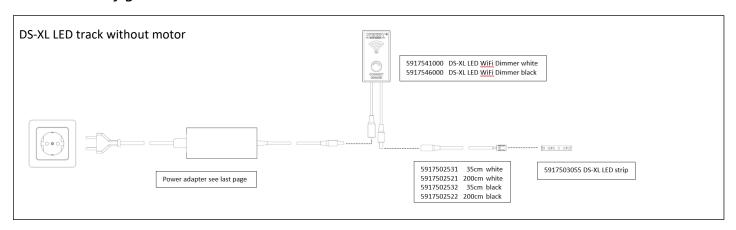


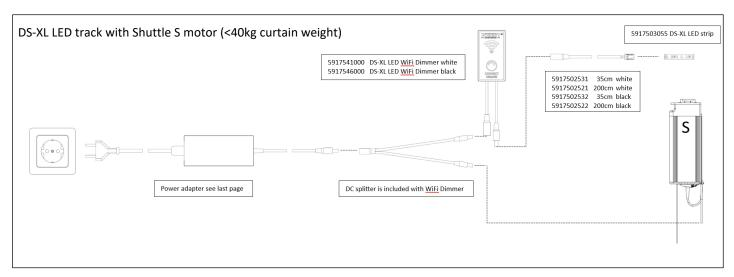


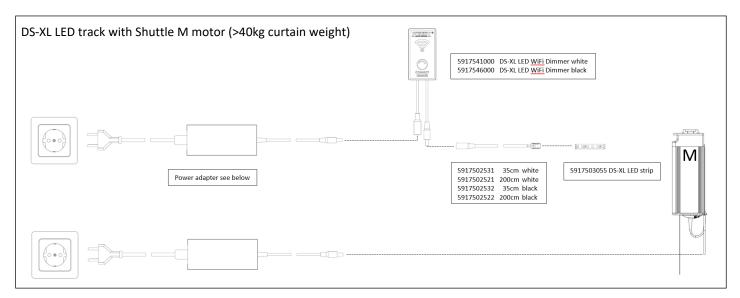
LED strip indicator (after power ON)				
Light up 100%	Dimmer is already connected to app			
Flashing fast (twice per second)	Easy Connect mode			
Flashing slow (each 3 seconds)	Access Point mode			
Light up 100% after blinking for 3	Dimmer is not connected to app			
minutes				

Configuration button functions				
Press shortly	Turn ON LED strip			
Press twice shortly	Turn OFF LED strip			
Press for 5 seconds (when LED strip	Switch between Easy Connect mode			
is blinking)	& Access point mode			
Press for 5 seconds (when LED strip	Reset to factory default			
is not blinking)				
Turn power OFF-ON-OFF-	Reset to factory default (LED strip			
ON	starts blinking)			

Possible configurations:







The 24V power adapter used for DS XL LED systems is always the Shuttle M adapter set:					
The 244 power adapter discussor by Ne LED systems is anways the shuttle in adapter set.					
Forest adapter set Shuttle M (Incl. cable and holder)	EU	0.5 mtr. white	5201002002		
Forest adapter set Shuttle M (Incl. cable and holder)	EU	0.5 mtr. black	5201006002		
Forest adapter set Shuttle M (Incl. cable and holder)	EU	3.0 mtr. white	5201002003		
Forest adapter set Shuttle M (Incl. cable and holder)	UK	0.5 mtr. white	5201002004		
Forest adapter set Shuttle M (Incl. cable and holder)	USA	0.5 mtr. white	5201002007		





Forest DS-XL LED WiFi Dimmer installation

- 1. Assemble and/or install the DS-XL LED track and plug all connectors as in the diagram of your configuration on previous page.
- 2. Download and install the Forest Connect App from the Apple App Store or Google Play Store:









3. Connect your smartphone or tablet to your WiFi network.

Note: The WiFi dimmer only supports 2.4GHz networks.

During configuration the smartphone or tablet must be connected to the

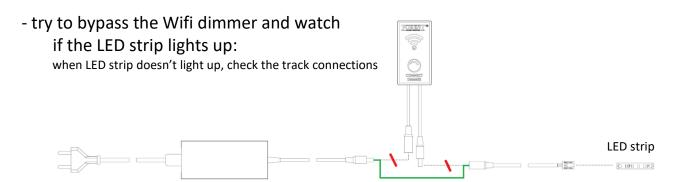
same WiFi network to which the dimmer needs to be connected.

4. Launch the Forest Connect App and follow the in- app instructions.



Troubleshooting

1. I don't see any lights on the LED strip after plugging in



- make sure the power adapter, Wifi dimmer and LED strip are plugged in
- disconnect the power, after 5 seconds, connect the power again.
- when LED blinks, follow the in- app instructions
- when the LED strip still doesn't light up, turn power OFF-ON three times consecutively.
 the LED strip should start blinking, follow the in- app instructions.

2. The WiFi dimmer won't connect to my Wi-Fi network

- repeat the in- app configuration process
- make sure the right Wi-Fi network was chosen
- make sure the Wi-Fi password was entered correctly
- make sure the Wi-Fi dongle is within reach of the Wi-Fi router
- make sure the Wi-Fi network is 2.4gHz. 5gHz is not supported
- try switching the dongle to Access Point mode

3. I want to hard-reset the dongle to factory settings

Turn power OFF-ON three times consecutively

4. The LED is flashing slowly instead of fast or vice versa

Press and hold the configuration button for 5 seconds



Technical specification of the FOREST DS-XL® LED DIMMER

Part #: 5917541000 (white) and 5917546000 (black)

Voltage: 24 Vdc

Max. output LED power: 144W (24V-6A)

Functions: ON/OFF, 1-100% dimming

Dimensions: 86 x 46 x 16 mm (3.4" x 1.8" x 0.6")

Net weight dimmer: 30 gr

Ambient temperature: $0 - 40^{\circ}\text{C} (32 - 104^{\circ}\text{F})$

Relative humidity: 10-80% Maximum useable altitude above sea level: 2000m (6561ft.)

Protection class: IP20

Input: DC 2.1/5.5mm female
Output: DC 2.1/5.5mm male

Certification & Marking: CE

Technical specification of the FOREST DS-XL® LED STRIP

Part #: 5917503055 Width: 8mm LEDs/meter: 120

Kelvin: 3000k (warm-white)

Power: 10 W/m Flux: 100 lm/W CRI: 90



The Forest DS-XL LED dimmer is not suitable for humid spaces, like bathrooms or outdoors.

It is important for the safety of persons to follow these instructions. Keep these instructions for future reference. Do not use the product for any other purpose than intended. In order for the Forest DS-XL LED dimmer to function correct and safe, the complete curtain system must be assembled with original parts and devices of Forest Group Nederland B.V. This includes all components of the system, including power supply adaptor.

Forest Group does not assume liability for resulting damages to property or personal injury, defects, labour on location, service calls, reinstallation or expenses involved in shipping, packing or returning goods, if the product has been abused/modified in any way or damaged by improper use or failure to observe these operating instructions. The warranty/guarantee will then expire.

Do not allow children to play with the system or controls. Keep remote controls away from children. Frequently examine the installation for imbalance and signs of wear or damage. Do not use if repair or adjustment is necessary.



v1.1